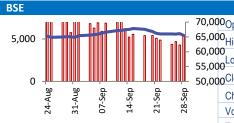
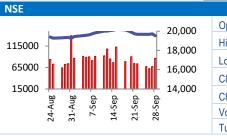


29th September, 2023



70,00	00 _{Open} 00 High 00 Low	66406
65,00	00 _{High}	66406
60,00	00 U OW	65423
55,00	OCIOCO	65508
50,00	00Close	03308
	Change	-610
	Volume (Lacs)	7328
	Turnover (Rs.inCr)	5501



Open	19762
High	19767
Low	19492
Close	19524
Change	-193
Volume(Lacs)	42611
Turnover(Rs.in Cr)	86394

World Markets	Current	Previous	Pt. Chg	Var(%)
Dow	33666	33550	116	0.3%
Dow Futures	33900	33892	8	0.0%
Nasdaq	13201	13093	108	0.8%
FTSE	7602	7593	9	0.1%
Nikkei	31742	31873	(131)	-0.4%
Hang Seng	17740	17373	367	2.1%
Gift Nifty	19637	19657	(21)	-0.1%
Straits Singapore	3226	3207	19	0.6%
South Korea	2465	2463	2	0.1%
Taiwan	16354	16310	44	0.3%
Shanghai	3110	3107	3	0.1%

Commodity Prices	Current	Previous	Pt. Chg	Var(%)
Copper (\$/MT)	8218	8114	104.0	1.3%
Alumin (\$/MT)	2278	2238	40.0	1.8%
Zinc (\$/MT)	2621	2477	144.0	5.8%
Brent Crude (\$/bbl)	95.0	95.0	0.0	0.0%
Gold (\$/Ounce)	1866	1865	1.0	0.1%
Silver (\$/Ounce)	23.0	23.0	0.0	0.0%
Light Crude (\$/bbl)	92.0	92.0	0.0	0.0%
N G (\$/mmbtu)	3.0	3.0	0.0	0.0%
Sugar (\$/MT)	717.0	709.0	8.0	1.1%
Rubber (Rs./kg)	146.0	145.5	0.5	0.3%
Baltic Dry Index	1716	1752	(36.0)	-2.1%

Currency Exchange Rate	Current	Previous	Var(%)
Rs./\$ rate	83.19	83.23	-0.05%
Rs./ Euro	87.69	87.90	-0.24%
Rs./Chinese Yuan	11.39	11.40	-0.09%
Yen /\$ rate	149.36	149.31	0.03%
\$ US/Euro	1.06	1.06	0.00%

Dollar Index	Current	Previous	Var(%)
Dollar Index	106.02	106.22	-0.19%

Support/ Resistance Levels for Today							
Nifty Bank Nifty Fut							
Support 1	19440	44000					
Support 2	19350	43740					
Resistance	19600	44600					

Securities in	Ban For Trade
NIL	

Market Review

US: US stock market indices ended higher on Thursday as a rise in Treasury yields stalled, while investors assessed economic data.

Asia: Asian markets traded higher on Friday following overnight gains on Wall Street and release of key economic data in Japan. India: India's benchmark stock indices retreated early gains to end lower on Thursday as Brent crude prices surged over \$97 a barrel, the most in over 10 months since November 2022. Market is expected to open open on a flattish note and likely to witness sideways move during the day.

Global Economy: Germany's inflation rate for September 2023 has fallen to 4.5%, marking the lowest level since February 2022, prior to the escalation of the conflict in Ukraine. This represents a significant drop from August's rate of 6.1%, offering some relief to consumers. The decline in inflation is notably reflected in the dynamics of September's price changes. The services sector saw a 4.0% price increase, influenced by the discontinuation of a 9-euro ticket. Meanwhile, food prices surged by 7.5%, substantially outpacing the modest 1.0% rise in energy prices.

Core inflation in Japan's capital slowed in September for the third straight month mainly on falling fuel costs, suggesting that cost-push pressures are starting to peak in a relief for the fragile economic recovery. The Tokyo core consumer price index (CPI), which excludes volatile fresh food but includes fuel costs, rose 2.5% in September from a year earlier, against a median market forecast for a 2.6% gain. It slowed from a 2.8% increase in August but exceeded the Bank of Japan's 2% target for the 16th straight month.

Commodities: Gold prices on Friday braced for their biggest monthly fall since February, hovering around levels at over sixmonth lows on the prospects of higher-for-longer U.S. interest rates ahead of a widely watched U.S. inflation print due later in the day.

Oil prices fell in early trade on Friday after a recent rally, as profit-taking and expectations of supply increases by Russia and Saudi Arabia outweighed forecasts of positive demand from China during its Golden Week holiday.

Currency: The dollar held off a 10-month high on Friday as markets headed into the end of the quarter, giving the yen slightly more breathing room at the end of the week amid intervention concerns



FII Derivative Transactions (Rs. Cr)											
Contracts	Purchase		Se	Sell Net Open Interest (OI) OI (Previous day)		Sell Net Oper		ous day)	Char	ıge	
	Contract	Value	Contract	Value	Value	Contract	Value	Contract	Value	Contract	Value
Index Future	80190	6643	124629	10536	(3893)	147103	11909	204534	17870	(57431)	(5961)
Index Option	34758000	2709127	34775816	2711162	(2035)	2494082	202488	5035968	414900	(2541886)	(212412)
Stock Future	469764	37131	564418	44872	(7741)	2356289	184899	2386435	190315	(30146)	(5416)
Stock Option	53919	4554	51003	4459	95	33933	2745	279364	22623	(245431)	(19878)
Total	35361873	2757455	35515866	2771029	(13574)	5031407	402041	7906301	645708	(2874894)	(243667)

FII All Activity-BBG (Rs Cr)	Buy	Sell	Net
21-Sep-23	10023	11898	(1875)
22-Sep-23	10990	12156	(1165)
25-Sep-23	9199	10585	(1387)
26-Sep-23	9406	9269	138
27-Sep-23	9975	12164	(2189)
Month to date-Sept	214572	230598	-16026
FII (Prov.) (Rs Cr)	Buy	Sell	Net
22-Sep-23	10840	12167	(1327)
25-Sep-23	8511	10844	(2333)
26-Sep-23	8751	9444	(693)
27-Sep-23	9575	9930	(354)
28-Sep-23	10711	14076	(3364)
Month to date- Sept	218620	243627	(25006)
 			(=====
DII (Prov.) (Rs. Cr)	Buy	Sell	Net
·			
DII (Prov.) (Rs. Cr)	Buy	Sell	Net
DII (Prov.) (Rs. Cr) 22-Sep-23	Buy 7902	Sell 7101	Net 801
DII (Prov.) (Rs. Cr) 22-Sep-23 25-Sep-23	Buy 7902 8622	Sell 7101 7042	Net 801 1579
DII (Prov.) (Rs. Cr) 22-Sep-23 25-Sep-23 26-Sep-23	7902 8622 7502	Sell 7101 7042 6788	Net 801 1579 715
DII (Prov.) (Rs. Cr) 22-Sep-23 25-Sep-23 26-Sep-23 27-Sep-23	7902 8622 7502 8420	Sell 7101 7042 6788 8033	Net 801 1579 715 386
DII (Prov.) (Rs. Cr) 22-Sep-23 25-Sep-23 26-Sep-23 27-Sep-23 28-Sep-23	7902 8622 7502 8420 15118	Sell 7101 7042 6788 8033 12407	Net 801 1579 715 386 2711
DII (Prov.) (Rs. Cr) 22-Sep-23 25-Sep-23 26-Sep-23 27-Sep-23 28-Sep-23 Month to date-Sept	807 7902 8622 7502 8420 15118 175230	Sell 7101 7042 6788 8033 12407 157669	Net 801 1579 715 386 2711 17561
DII (Prov.) (Rs. Cr) 22-Sep-23 25-Sep-23 26-Sep-23 27-Sep-23 28-Sep-23 Month to date-Sept FII Debt - BBG (Rs. Cr)	8uy 7902 8622 7502 8420 15118 175230 Buy	Sell 7101 7042 6788 8033 12407 157669 Sell	Net 801 1579 715 386 2711 17561 Net
DII (Prov.) (Rs. Cr) 22-Sep-23 25-Sep-23 26-Sep-23 27-Sep-23 28-Sep-23 Month to date-Sept FII Debt - BBG (Rs. Cr) 21-Sep-23	8uy 7902 8622 7502 8420 15118 175230 Buy 428	Sell 7101 7042 6788 8033 12407 157669 Sell 676	Net 801 1579 715 386 2711 17561 Net (248)
DII (Prov.) (Rs. Cr) 22-Sep-23 25-Sep-23 26-Sep-23 27-Sep-23 28-Sep-23 Month to date-Sept FII Debt - BBG (Rs. Cr) 21-Sep-23 22-Sep-23	8uy 7902 8622 7502 8420 15118 175230 8uy 428 1394	Sell 7101 7042 6788 8033 12407 157669 Sell 676 1027	Net 801 1579 715 386 2711 17561 Net (248) 367
DII (Prov.) (Rs. Cr) 22-Sep-23 25-Sep-23 26-Sep-23 27-Sep-23 28-Sep-23 Month to date-Sept FII Debt - BBG (Rs. Cr) 21-Sep-23 22-Sep-23 25-Sep-23	8uy 7902 8622 7502 8420 15118 175230 8uy 428 1394 521	Sell 7101 7042 6788 8033 12407 157669 Sell 676 1027 458	Net 801 1579 715 386 2711 17561 Net (248) 367 63

Market Breadth	BSE		N:	SE
	No. %		No.	%
Advance	1613	43%	858	35%
Decline	2050	54%	1529	62%
Unchanged	127	3%	89	4%

Market Turnover	28-Sep	27-Sep	Var (%)
BSE Cash	5501	4293	28%
NSE Cash	86394	67147	29%
NSE Futures	278972	215678	29%
NSE Options	55090269	30170876	83%
Total (Rs.Cr)	55461135	30457993	82%

28-Sep		ے ۔	/-Sep
12.82		1	1.59
28-Sen Vr		High	Yr. Low
			21.8
	<u> </u>	12.82 28-Sep Yr.	12.82 1 28-Sep Yr. High

22.1

Nifty

Corporate News

Cholamandalam Investment launches Rs 4,000-crore QIP

Murugappa Group-backed Cholamandalam Investment and Finance Company Ltd. announced on September 28 that its board has approved a proposal to raise upto Rs 4,000 crore via a QIP (qualified institutional placement). The QIP will be split into an equity component of Rs 2,000 crore and Rs 2,000 crore in Compulsory Convertible Debenture (CCD).(MC)

Dr Reddy's to set up subsidiary for nutraceuticals, supplements

Dr Reddy's Laboratories' board of directors has approved incorporation of a wholly-owned subsidiary for nutraceuticals, vitamins, minerals, herbals and supplements. The company told the exchanges that the wholly owned subsidiary would focus on "health and wellbeing", which would business related to medical nutrition, specialised nutrition, specialised nutrition, supplements and related foods or drugs.(MC)

Emami enters health juice segment with 26% stake in Axiom Ayurveda

In a strategic move aimed at diversifying its product portfolio, FMCG major Emami Ltd on Thursday (September 28) announced its entry into the juice category. Emami has achieved this expansion through a significant investment in Axiom Ayurveda Pvt Ltd and its associated companies, acquiring a 26 percent equity stake in the company, the financial details of which remain undisclosed.(CNBC)

Economy

India's external debt at \$629.1 bn at Jun-end, debt-GDP ratio declines

India's external debt rose marginally to USD 629.1 billion at June-end 2023, although the debt-GDP ratio declined. The debt rose by about USD 4.7 billion from USD 624.3 billion at Marchend. The external debt to GDP ratio declined to 18.6 per cent at end-June 2023 from 18.8 per cent at end-March 2023. (HINDU)

International

20.0

24.2

Volkswagen restarts production after suffering major IT outage

Volkswagen after a major IT outage, which had caused most of its German plants to halt production, was resolved overnight and its global production network was up and running again. The was disclosed late that evening, impacted the entire Volkswagen group, which includes the Porsche AG brand and Audi, highlighting the vulnerability of network infrastructure at Europe's largest carmaker. (Reuters)



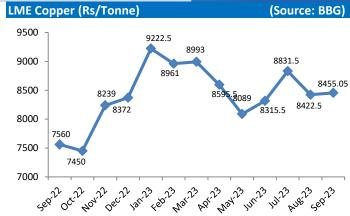
29th September, 2023

Top 5 Nifty Gainers	28-Sep	27-Sep	Var(%)
LT	3010	2965	1.5%
POWERGRID	201	199	0.7%
BHARTIARTL	926	920	0.6%
AXISBANK	1031	1025	0.6%
ONGC	187	187	0.1%
Top 5 Nifty Losers	28-Sep	27-Sep	Var(%)
TECHM	1230	1289	-4.6%
ASIANPAINT	3170	3302	-4.0%
DIVISLAB	3665	3768	-2.7%
WIPRO	405	416	-2.5%
BRITANNIA	4525	4627	-2.2%

BSE Index Watch	Last	1 day	1 wk	1 mth	1 yr
SENSEX	65508	-0.9%	-1.1%	0.7%	16.1%
MIDCAP	31924	-1.2%	-0.2%	2.9%	30.2%
SMLCAP	37348	-0.3%	0.8%	2.2%	33.2%
AUTO	36432	-1.2%	-0.7%	3.1%	26.9%
BANKEX	49842	-0.5%	-0.7%	-0.3%	15.8%
Capital Goods	47363	0.3%	1.5%	5.4%	54.4%
FMCG	18584	-1.7%	-0.6%	0.5%	15.1%
Health Care	27879	-0.7%	-0.9%	0.2%	20.2%
IT	32145	-1.8%	-2.7%	2.9%	17.9%
METAL	22595	-1.0%	-1.0%	4.6%	28.8%
Oil & Gas	18782	-0.8%	-1.6%	-0.1%	1.2%
Power	4613	-0.5%	-0.6%	4.9%	-1.0%
Realty	4565	-1.0%	0.9%	4.3%	37.8%

NSE USD Futures	28-Sep	27-Sep	Var (%)
Sep Expiry (Rs./\$)	83.17	83.25	-0.1%
Oct Expiry (Rs./\$)	83.21	83.26	-0.1%
Total Turnover (Rs. Crore)	24091	27429	-12%

Sectors	TTM PE
Auto	32.29
Auto Ancillary	42.81
Banking	15.88
Engineering	37.55
Cement	44.18
Diamonds & Jewellery	75.05
Housing Finance	20.41
Infrastructure & Const	35.31
Metals-Aluminium	14.32
Metal - Steel	13.85
Oil Expl.	7.6
Pharma	40.37
Power – Gen. Supp.	16.24
Information Tech.	30.13
Sugar	11.09
Telecom Serv. Prov.	151.45
Tyres	33.79



10 year G-Sec Yield	Current	Previous	Change
US	4.59%	4.57%	2 bps
Japan	0.77%	0.76%	1 bps
India	7.24%	7.17%	7 bps
UK	4.48%	4.36%	12 bps
Libor 3 Mths	5.65%	5.65%	0 bps
Indian Eco Data	Current	Previous	Var(%)
(0 -01

Indian Eco Data	Current	Previous	Var(%)
Forex Reserve (US\$ in bn)	525	528	-0.7%
Inflation – WPI	-0.52%	-1.36%	84 bps
Inflation – CPI	6.83%	7.44%	(61) bps

India GDP	Q4FYZ3	Q4FYZZ	Val(70)
Growth	8.00%	6.06%	194 bps
Manatani Dalini	Comment	Duantana	Change
Monetary Policy	Current	Previous	Change
Repo Rate	6.50%	6.50%	0 bps
Reverse Repo Rate	3.35%	3.35%	0 bps
CRR	4.50%	4.50%	0 bps
O/S Banking System			
Liquidity (Rs bn)	-1217	-1273	56.1

IIP Growth %	Jul-23	Jul-22	YTD
IIP	5.7	2.2	4.2
Mining	7.6	7.8	6.3
Manufacturing	3.1	12.9	4.7
Electricity	4.2	16.4	1.3



29th September, 2023

ADR Price Movement									
Company	Price	Volume	Previous	Volume	Variance	No. of Share	ADR Price	BSE	Variance
	(US\$)		Day Price		(%)	Per ADR	(Rs.)	Price	(%)
Infosys Tech	16.96	18047547	17.44	10292236	-2.75%	1	1410.94	1439.45	-2.0%
Wipro	4.85	2061212	4.95	2308149	-2.02%	1	403.48	405.35	-0.5%
Dr.Reddy's	66.04	388166	65.76	167710	0.43%	1	5494.03	5429.10	1.2%
ICICI Bank	22.91	3065917	22.81	4821969	0.44%	2	952.97	942.60	1.1%
HDFC Bank	59.13	2111185	58.44	2552994	1.18%	3	1639.72	1523.70	7.6%

GDR's (US\$)					
	Prices	Prev. Close	Change	Var %	
L&T	36.50	35.30	1.2	3.4%	
RIL	56.50	56.80	(0.3)	-0.5%	
SBI	71.20	71.40	(0.2)	-0.3%	

US Economy Data	Current	Previous
Inflation (%)(YoY)	3.70%	3.20%
Unemployment (%)	3.80%	3.50%
Interest Rate (%)	Current	Previous
Fed Rate	5.50%	5.50%
US GDP	Q2CY23	Q1CY23

Economic Calendar	Date
Indian GDP Data	30 Nov
Indian Inflation Data CPI	12 Oct
Indian Inflation Data WPI	16 Oct
Indian Monetary Policy	6 Oct
India's Industrial Production (IIP)	12 Oct
US Inflation Data	12 Oct
US GDP	To be announce
US Unemployment Data	06 Oct
US Fed Rate	01 Nov
China GDP	18 Oct
China Inflation Data	13 Oct

03 001	Q2C123	QICIES	QTC122
Growth (QoQ Annualized)	2.10%	2.20%	2.60%
China Economy Data	Current	Previous	

China Economy Data	Current	Previous
GDP	6.30%	4.50%
Inflation – CPI (%)	0.10%	-0.30%

Event Update			
Name	Date	Purpose	
Bajaj Holdings & Investment Ltd.	29-09-2023	Rs.110.00 per share(1100%)Interim Dividend	
Hindprakash Industries Ltd.	29-09-2023	Rs.0.50 per share(5%)Final Dividend	
Hindustan Aeronautics Ltd.	29-09-2023	Stock Split from Rs.10/- to Rs.5/-	
Maharashtra Scooters Ltd.	29-09-2023	Rs.110.00 per share(1100%)Interim Dividend	
Sinclairs Hotels Ltd.	29-09-2023	Buy Back of Shares	
Viaz Tyres Ltd.	29-09-2023	Annual General Meeting.	



Bulk Deal As On 28/09/23

		Bulk Deal As On 28/09/23 BSE			
Security Code	Security Name	Client Name	Deal	Quantity	Price
541702	ASHNI	TAPAN SURESHSINHJI DESAI	S	500000	19.77
518017	BHEEMACEM	SATULURI SREEDHARA	S	168459	23.77
539546	BNL	RAVI DIPAKBHAI BARUPAL	S	44800	66.1
543767	BTML	KATANA INDIA LLP	В	74989	126.8
543225	DATAINFRA	AXIS BANK LIMITED	В	61200000	150.02
543225	DATAINFRA	BIF IV JARVIS INDIA PTE LTD	S	61200000	150.02
542906	EASUN	GULAB PRASAD	S	30000	48
537707	ETT	HANSABEN BHARATKUMAR PATEL	S	148557	25.87
537707	ETT	SWATI AGARWAL	S	62175	25.87
542802	GALACTICO	CHARUSHILA VIPUL LATHI	S	774467	5.6
531739	GENNEX	RIDHI SIDHI DISTRIBUTORS PVT. LTD.	В	1000000	9.65
541703	GFIL	GAURAV KUMAR	S	48000	20.64
541703	GFIL	KIRANDEEP KAURR	В	49600	20.75
500186	HINDOILEXP	HDFC BANK LTD	S	1365000	155.11
	-	•			_
531035	JRELTD	JUST RIGHT LIFE LIMITED	S	494459	33.56
531035	JRELTD	PARVEEN AGGARWAL	В	29000	33.56
531035	JRELTD	RAMESH BANSAL	В	140000	33.56
531035	JRELTD	RITU BANSAL	В	140000	33.56
531035	JRELTD	RUCHIRA GOYAL	В	8000	33.56
531035	JRELTD	SAKET AGGARWAL	В	118000	33.56
31035	JRELTD	SHIVYA AGGARWAL	В	14500	33.56
531035	JRELTD	SHOBIT AGGARWAL	В	29000	33.56
531035	JRELTD	SUNITA AGGARWAL	В	14500	33.56
543979	KAHAN	PURVISH MUKESH SHAH	В	40000	120.46
503669	KKFIN	HANUMAN FREIGHT AND CARRIERS PRIVATE LIMITED	В	59336	25.5
503669	KKFIN	HARIVARDHAN STEEL & ALLOYS PRIVATE LIMTED	S	38100	25.5
503669	KKFIN	KHATTU CONSTRUCTIONS AND DEVELOPERS PRIVATE LIMITED	S	28338	25.5
39767	MNIL	SPEXTRA MULTIBIZ PRIVATE LIMITED	S	28021	13.61
526143	MPL	RAHUL SETHIA	В	80000	20.1
43305	NAVODAYENT	CREATEROI FINANCIAL CONSULTANCY PRIVATE LIMITED.	В	204000	13.85
543305	NAVODAYENT	ESPEON CONSULTING PRIVATE LIMITED.	В	168000	13.51
543305	NAVODAYENT	NAVEEN GUPTA	S	48000	13.69
543305	NAVODAYENT	NAVEEN GUPTA	В	48000	13.25
543305	NAVODAYENT	NIKUNJ KAUSHIK SHAH	S	156000	13.68
543305	NAVODAYENT	NIKUNJ KAUSHIK SHAH	В	156000	13.41
543305	NAVODAYENT	YOGESH JOTIRAM KALE	В	120000	13.89
540727	POOJA	RAMESH GOVINDRAO FUKE	В	82938	37.29
540727	POOJA	SHEKHAR SHESHRAO DHENGALE	В	55400	36.95
540901	PRAXIS	RAVI TRILOCHAN BHATIA	В	675000	31
539678	QUICKHEAL	CARNELIAN ASSET ADVISORS PRIVATE LIMITED	В	750000	240
539678	QUICKHEAL	SEQUOIA CAPITAL INDIA INVESTMENT HOLDINGS III	S	1360975	240
512097	SAICOM	KAMLESH NAVINCHANDRA SHAH	S	1744142	0.51
512097	SAICOM	KAMLESH NAVINCHANDRA SHAH	В	1744142	0.52
					0.52
512097	SAICOM	NITIN BAKSHI	В	1366000	_
513498	SOUTHMG	STOCKTALKS PRIVATE LIMITED	S	21000	153.05
540914	SRUSTEELS	ANANT OVERSEAS PVT. LTD.	S	215246	10.72
539406	SWAGTAM	DILIP MITTAL	В	8345	44.3
539406	SWAGTAM	MANOJ MITTAL	В	10000	44.3
39406	SWAGTAM	SARTHAK MITTAL	В	10000	44.3
539406	SWAGTAM	SITA RAM	S	25000	44.3
539406	SWAGTAM	SUNIL KUMAR MITTAL	В	10000	44.3



29th September, 2023

538464	TPROJECT	RACHNA CHADHA	S	119762	3.3
532159	TRESCON	VILAS PRALHADRAO KHARCHE	S	490000	14.51
542803	VEL	SWATI GUPTA	S	43968	17.29
542803	VEL	VEENA RAJESH SHAH	В	47000	17.26
540252	VSL	MOHTASARITA	В	946350	10.76
540252	VSL	YACOOBALI AIYUB MOHAMMED	S	655912	10.77
540252	VSL	YACOOBALI AIYUB MOHAMMED	В	125507	10.64
514378	YARNSYN	SHANI BHATI	В	20664	41.86

		NSE			
Security Code	Security Name	Client Name	Deal	Quantity	Price
ADROITINFO	Adroit Infotech Limited	DREAM ACHIEVER CONSULTANCY SERVICES PRIVATE LIMITED	SELL	125000	23.75
ADROITINFO	Adroit Infotech Limited	FOREST VINCOM PRIVATE LIMITED	BUY	500000	24
ADROITINFO	Adroit Infotech Limited	SOFTPOINT TECHNOLOGIES PRIVATE LIMITED	SELL	500000	24
BTML	Bodhi Tree Multimedia Ltd	BSEL INFRASTRUCTURE REALTY LTD	SELL	133972	125.51
CELLECOR	Cellecor Gadgets Limited	DREAM ACHIEVER CONSULTANCY SERVICES PRIVATE LIMITED	BUY	300000	96.27
CELLECOR	Cellecor Gadgets Limited	ICM FINANCE PRIVATE LIMITED	BUY	121200	91.97
GSS	GSS Infotech Limited	SHAH HARSHIL KALPESH	SELL	100000	223
HAPPSTMNDS	Happiest Minds Techno Ltd	ASHOK SOOTA	SELL	1312951	879.04
HIGREEN	Hi Green Carbon Limited	MORGAN STANLEY ASIA SINGAPORE PTE	BUY	200000	77
HIGREEN	Hi Green Carbon Limited	NAV CAPITAL VCC - NAV CAPITAL EMERGING STAR FUND	BUY	400000	77
HINDOILEXP	Hind. Oil Exploration	HDFC BANK LTD	SELL	1100260	155.25
INNOVATIVE	Innovative Tyres & Tubes	NIDHI JITESH KALRA	BUY	105000	6.96
KHADIM	Khadim India Limited	SANTOSH BHAJANKA	SELL	97500	306.74
KRSNAA	Krsnaa Diagnostics Ltd	INVESCO MUTUAL FUND	SELL	195305	675.02
KRSNAA	Krsnaa Diagnostics Ltd	MIV INVESTMENT SERVICES PRIVATE LIMITED	BUY	159909	675
MAGSON	Magson Retail And Dist L	SHANTI CAPINVEST PRIVATE LIMITED	BUY	42000	84.97
MARCO	Marco Cable & Conductor L	SANGEETA SHETALBHAI SHAH	BUY	393000	38.82
MARCO	Marco Cable & Conductor L	SELVAMURTHY AKILANDESWARI	BUY	108000	38.58
MARCO	Marco Cable & Conductor L	STCI PRIMARY DELAER LTD	SELL	168000	38.7
MSPL	MSP Steel & Power Ltd.	STATE BANK OF INDIA	SELL	3800000	16.3
NCLIND	NCL Industries Limited	ASHVEN DATLA	SELL	1443300	225
NCLIND	NCL Industries Limited	ASHVEN DATLA	SELL	1443300	225
NCLIND	NCL Industries Limited	GAUTAM KALIDINDI	BUY	700000	225
NCLIND	NCL Industries Limited	GAUTAM KALIDINDI	BUY	700000	225
NCLIND	NCL Industries Limited	NCL HOLDINGS(A&S)LIMITED	BUY	2240000	225
NCLIND	NCL Industries Limited	NCL HOLDINGS(A&S)LIMITED	BUY	2240000	225
NCLIND	NCL Industries Limited	SHILPA DATLA	SELL	2760833	225
NCLIND	NCL Industries Limited	SHILPA DATLA	SELL	2760833	225
NIDAN	Nidan Labs and Health Ltd	NITIN VITTHALRAO THORAVE	SELL	300000	32.06
PENTAGOLD	Penta Gold Limited	RAJESH GHEWARCHAND JAIN	SELL	67800	8.83
QUICKHEAL	Quick Heal Tech Ltd	SEQUOIA CAPITAL INDIA INVESTMENT HOLDINGS III	SELL	425000	240
CLOUD-RE	Varanium Cloud Limited	HARSHAWARDHAN HANMANT SABALE	SELL	382000	19.54
CLOUD-RE	Varanium Cloud Limited	IOSIS CAPITAL PRIVATE LIMITED	SELL	31000	21.04
CLOUD-RE	Varanium Cloud Limited	JANAK NAVINBHAI PANCHAL	BUY	82000	16.9
CLOUD-RE	Varanium Cloud Limited	JAYA CHANDRAKANT GOGRI	SELL	80000	16.9
CLOUD-RE	Varanium Cloud Limited	MUDIT AGARWAL	BUY	56000	26.63
CLOUD-RE	Varanium Cloud Limited	NIKUNJ KAUSHIK SHAH	BUY	24000	19.55
CLOUD-RE	Varanium Cloud Limited	VINAY MOHAN KARVE	BUY	27000	17.01
VERTOZ	Vertoz Advertising Ltd	AG DYNAMIC FUNDS LIMITED	BUY	115000	289
YATRA	Yatra Online Limited	SOCIETE GENERALE	SELL	1330663	136.12



Disclosure:

Research Reports that are published by Nirmal Bang Securities Private Limited (hereinafter referred to as "NBSPL") are for private circulation only. NBSPL is a registered Research Analyst under SEBI (Research Analyst) Regulations, 2014 having Registration no. INH000001766. NBSPL is also a registered Stock Broker with National Stock Exchange of India Limited, BSE Limited, Metropolitan Stock Exchange of India Limited, Multi Commodity Exchange of India Limited and , National Commodity and Derivative Exchange Limited in Capital Market , Equity and Commodities derivatives segments and Currency Derivatives Segment .

NBSPL has other business divisions with independent research teams separated by Chinese walls, and therefore may, at times, have different or contrary views on stocks and markets.

NBSPL or its associates have not been debarred / suspended by SEBI or any other regulatory authority for accessing / dealing in securities Market since last 20 years. NBSPL, its associates or analyst or his relatives do not hold any financial interest (Except Investment) in the subject company. NBSPL or its associates or Analyst do not have any conflict or material conflict of interest at the time of publication of the research report with the subject company. NBSPL or its associates or Analyst or his relatives may or may not hold beneficial ownership of 1% or more in the subject company at the end of the month immediately preceding the date of publication of this research report.

NBSPL or its associates / analyst has not received any compensation / managed or co-managed public offering of securities of the company covered by Analyst during the past twelve months. NBSPL or its associates have not received any compensation or other benefits from the company covered by Analyst or third party in connection with the research report. Analyst has not served as an officer, director or employee of Subject Company. NBSPL / analyst has not been engaged in market making activity of the subject company.

Analyst Certification: The research analysts and authors of these reports, hereby certify that the views expressed in this research report accurately reflects my/our personal views about the subject securities, issuers, products, sectors or industries. It is also certified that no part of the compensation of the analyst(s) was, is, or will be directly or indirectly related to the inclusion of specific recommendations or views in this research. The analyst(s) principally responsible for the preparation of this research report and has taken reasonable care to achieve and maintain independence and objectivity in making any recommendations.



Disclaimer:

The Research Report is for the personal information of the authorized recipient and does not construe to be any investment, legal or taxation advice. NBSPL is not soliciting any action based upon it. Nothing in the research report shall be construed as a solicitation to buy or sell any security or product, or to engage in or refrain from engaging in any such transaction. In preparing the research report, we did not take into account the investment objectives, financial situation and particular needs of the reader.

The research report has been prepared for the general use of the clients of NBSPL and must not be copied, either in whole or in part, or distributed or redistributed to any other person in any form. If you are not the intended recipient you must not use or disclose the information in the research report in any way. Though disseminated to all the customers simultaneously, not all customers may receive the research report at the same time. NBSPL will not treat recipients as customers by virtue of their receiving the research report. The research report is not directed or intended for distribution to or use by any person or entity resident in a state, country or any jurisdiction, where such distribution, publication, availability or use would be contrary to law, regulation or which would subject NBSPL & its group companies to registration or licensing requirements within such jurisdictions.

The report is based on the information obtained from sources believed to be reliable, but we do not make any representation or warranty that it is accurate, complete or up-to-date and it should not be relied upon as such. We accept no obligation to correct or update the information or opinions in it. NBSPL or any of its affiliates or employees shall not be in any way responsible for any loss or damage that may arise to any person from any inadvertent error in the information contained in the research report. NBSPL or any of its affiliates or employees do not provide, at any time, any express or implied warranty of any kind, regarding any matter pertaining to this report, including without limitation the implied warranties of merchantability, fitness for a particular purpose, and non-infringement. The recipients of the research report should rely on their own investigations.

This information is subject to change without any prior notice. NBSPL reserves its absolute discretion and right to make or refrain from making modifications and alterations to this statement from time to time. Nevertheless, NBSPL is committed to providing independent and transparent recommendations to its clients, and would be happy to provide information in response to specific client queries.

Before making an investment decision on the basis of research report, the reader needs to consider, with or without the assistance of an adviser, whether the advice is appropriate in light of their particular investment needs, objectives and financial circumstances. There are risks involved in securities trading. The price of securities can and does fluctuate, and an individual security may even become valueless. International investors are reminded of the additional risks inherent in international investments, such as currency fluctuations and international stock market or economic conditions, which may adversely affect the value of the investment. Opinions expressed are subject to change without any notice. Neither the company nor the director or the employees of NBSPL accept any liability whatsoever for any direct, indirect, consequential or other loss arising from any use of the research report and/or further communication in relation to the research report. Here it may be noted that neither NBSPL, nor its directors, employees, agents or representatives shall be liable for any damages whether direct or indirect, incidental, special or consequential including lost revenue or lost profit that may arise from or in connection with the use of the information contained in the research report.

Copyright of this document vests exclusively with NBSPL.

Our reports are also available on our website www.nirmalbang.com

Registration granted by SEBI and certification from NISM in no way guarantee performance of NBSPL or provide any assurance of returns to investors.

Nirmal Bang Research (Division of Nirmal Bang Securities Pvt. Ltd.)

B-2, 301/302, Marathon Innova, Opp.Peninsula Corporate Park Off. Ganpatrao Kadam Marg Lower Parel(W), Mumbai-400013

Board No.: 91 22 6723 8000/8001

Fax.: 022 6723 8010